





How can I use this with my children?

Going to see the Doctor can be daunting. Take this activity booklet with you and your child can work through the puzzles while waiting.

How does this help my children's learning?

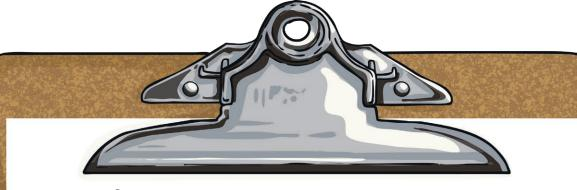
This resource may help to prepare for an appointment at your family doctor or local medical practice.

Ideas for further learning:

Why not help to plan the appointment together and talk about some of the people who help us?



Before your visit



Preparing for you visit:

What day is your appointment or visit?

Mon	Tues	Wed	Thurs	Fri	Sat	Sun

Who are you going to see?

What time will you need to be there?



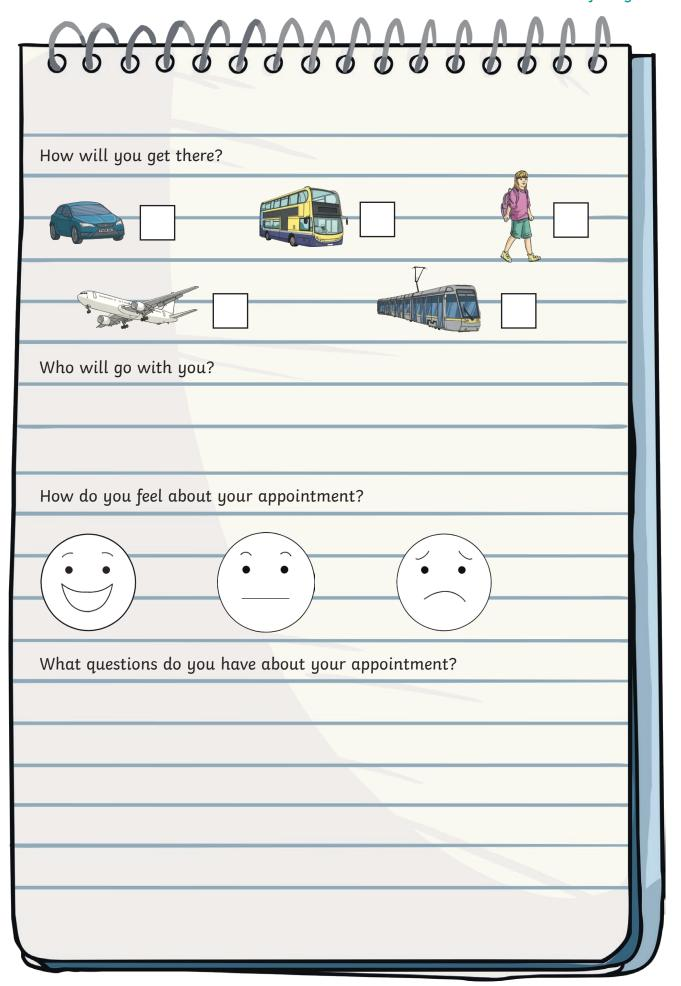


What time will you leave home to go?











Before your visit

Why do people go to their family doctor?

- they are feeling unwell
- they need a health check
- for a vaccine/injection
- for a blood test





• to pick up medicine	e
Can you think of thr	ree more reasons to go to the Doctors surgery?
What do you think o	a doctor has in their bag?
Draw the items in th	he doctors bag





At the Doctors Surgery Word Search

m a i t C į \mathfrak{a} k S u Ζ e p i t w g 0 d S j c h m u p n e e S \mathfrak{a} \mathfrak{a} g b e \mathbf{a} S m

doctor receptionist

nurse

manager

pharmacist

chiropodist

midwife

dietician





What would you do in these situations?



You arrive at the doctors reception 5 minutes before your appointment time and are told the doctor is running 30 minutes late.

You have been to your appointment and need to rebook to go back in two weeks for a check up.

You have arrived at the surgery and are waiting for your name to be called.

You were expecting to see Dr. Lee but now your appointment is with Dr. Zain who you have not met before.

Your Doctor has said you need a blood test. You can have this done today with a nurse or book in to come back tomorrow. Which do you decide?

You are close to your appointment time but need the toilet.





Things you might be asked to do:








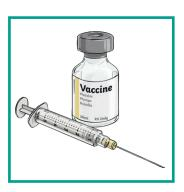


Follow instructions

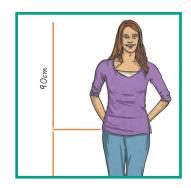
Things the Doctor or Nurse may do:



Take your temperature



Give you an injection/vaccine



Measure your height



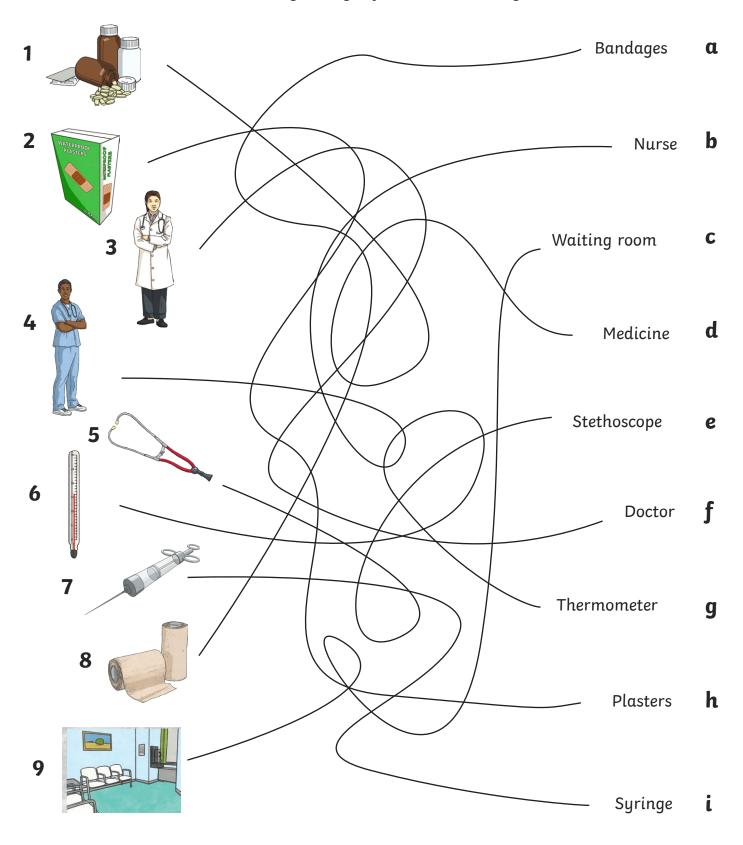
Ask you to stand on some weighing scales





Maze

Find your way through the maze to match the correct words to the item you might find a Doctor using.






Spot the Difference

Can you spot 10 differences between the two pictures?









During your visit

We use our senses everyday. When we are in the surgery waiting to be seen our senses can help us to adjust to the environment.

What can you sense?

What can you see?



What can you smell?



What can you hear?



Can you see any of the following things?

Clock

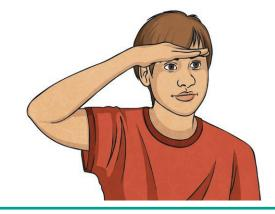
Computer

CalendarPen

• Thermometer • Car Park sign

Plants

First Aid Kit








Can you Find?





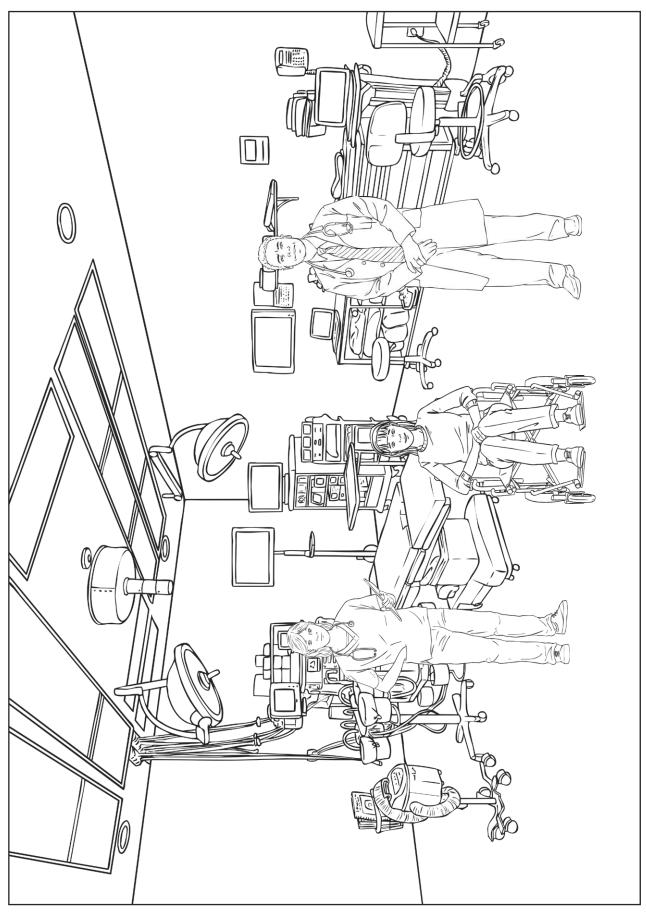


Can You Find Checklist





Colour and Doodle Page

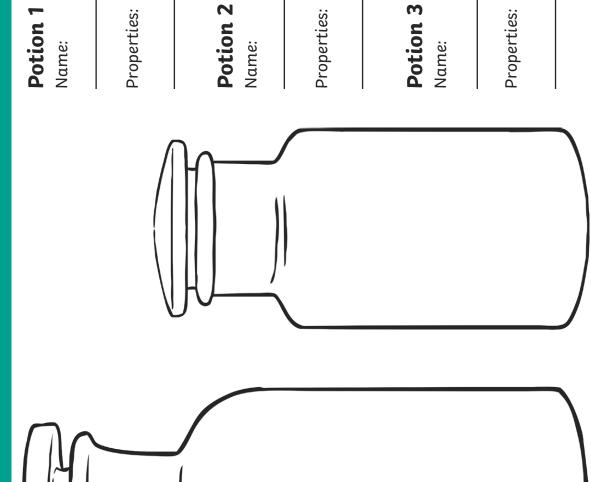


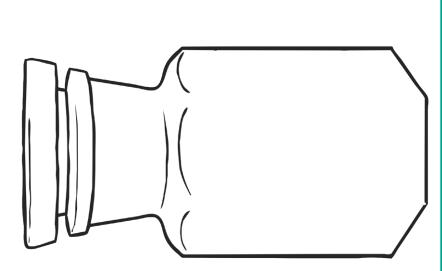


Design A Magical Potion

Colour in the potions and decide what they do.

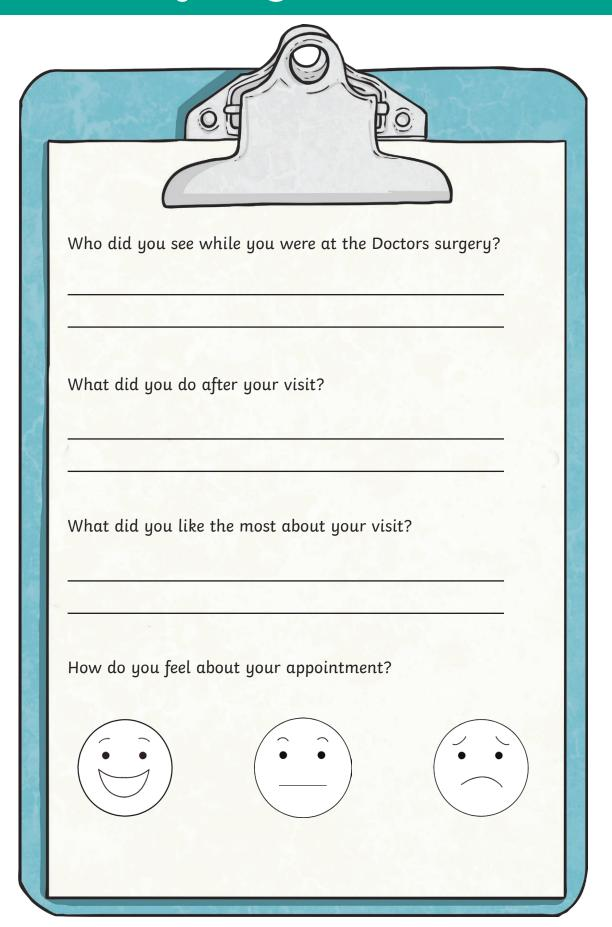








After your visit







Answers

At the Doctors Surgery Word Search

p	h	a	r	m	a	С	i	S	ŧ	d	r
d	i	е	t	i	С	i	a	n	e	b	e
С	g	k	n	p	S	i	j	m	y	q	¢
W	Z	u	α	m	r	p	r	į	α	X	e
u	l	W	u	Z	e	u	W	þ	V	i	þ
e	h	t	q	W	g	i	W	W	r	k	t
	_	-	r				_				11
p	g	g	i	α	W	q	q	f	V	h	ф
_			t			_				_	
0	m	W	р	n	j	С	h	m	u	t	
e	k	j	m	a	n	a	g	е	-r	t	\$
a	α	r	n	u	r	S	e	b	m	n	t

doctor nurse pharmacist midwife receptionist manager chiropodist dietician





Maze

1d, 2h, 3f, 4b, 5e, 6q, 7i, 8a, 9c

Spot the Difference

The clock is showing a different time.

The woman on the right has a different coloured shirt.

The man sitting down is missing a mask.

The sofa on the right is missing.

A cacti has been added in front of the reception desk.

The woman on the left has a different coloured coat.

The photos from the wall on the left are missing.

A doctor has been added inside the door behind the reception desk.

The colour of the girl's wheelchair is different.

A painting has been added to the wall on the right.

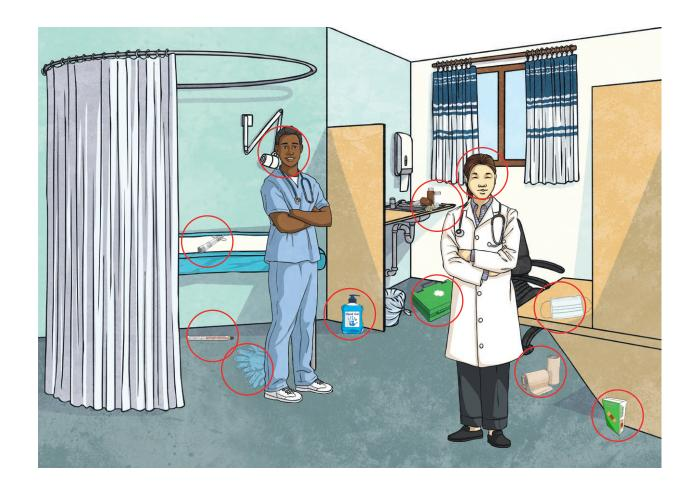








Can you Find?







If you enjoyed this resource, why not try...

Free Parent Mixed Ages Taster Resource Pack Free Times Tables Fact Fluency Practice Pack to 12 Free Parents' Taster Pack for Children Aged 5-7 Free EYFS/Reception Twinkl Handwriting Taster Pack Free Parents' Taster Pack for Children (Birth to 5 Years) Free Parents' Taster Pack For children Aged 7 - 11 **Tricky and Common Exception Words Worksheets Number Formation Tracing Strips 0-20 Dinosaur Addition within 10 Activity Sheet** KS1 Addition and Subtraction Maths Activity Sheets The Very Hungry Caterpillar Pencil Control Activity

If you need us, just get in touch - contact twinklcares@twinkl.co.uk visit twinkl.com/parents

