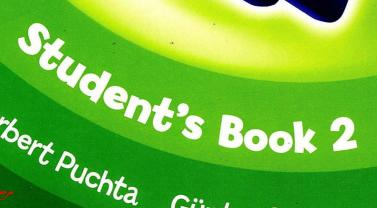


مرجع زبان ايرانيان



S

 \odot

Herbert Puchta

Günter Gerngross

www.irLanguage.com

Peter Lewis-Jones

به صورت نشر برخط و حامل به ثبت رسیده است. کپی برداری از آن خلاف قانون، شرع و اخلاق است و شامل پیگرد خواهد شد.



این مجموعه با لوگوی مرجع زبان ایرانیان



Map of the book

Back to	Back to school (pages 4-9)				
Vocabulary The classroom	Grammar There's a (car). There are some (balls). (Stand up). (Don't) stand up.	Story and value The burglars Helping people	 Thinking skills Matching text with information 		
V Song: It	s good to see you all again				

🚺 My de	ay (pages 10–21)				
Vocabulary	Grammar	Story and value Phonics	Skills	Thinking skills	English for school
Daily routines	What's the time? It's (nine) o'clock. When do you (have lunch)? At (one) o'clock (Claire gets up) at (eight) o'clock.	What a day! Offering to help The letter sounds ee and ea	 Reading and writing Listening and speaking 	 Logical- mathematical thinking Selecting and classifying 	G eogr aphy: Time zones
V Song: It	's three o'clock in the afterno	on	V Creativity	V> Revi	sion

🙋 The z	00 (pages 22–33)				
Vocabulary	Grammar	Story and value Phonics	Skills	Thinking skills	English for school
Animals	(Freddy) likes / doesn`t like (spiders). Does (Mark/Emma) like (bananas)? Yes, he/she does.	<i>The zoo keeper</i> Helping people The letter sounds <i>i</i> e and y	 Reading, listening and writing Speaking 	 Applying world knowledge Classifying and categorising 	Sci ence: Animal families
> Song: Th	Song: The zebra likes sausages			V Revis	ion

Vocabulary	Grammar	Story and value Phonics	Skills	Thinking skills	English for school
Places in a town	Has your town got a (swimming pool)? Yes, it has. / No, it hasn't. The (cinema) is between the (toy shop) and (Green Street).	The tree on the track Perseverance The letter sounds tr, gr and dr	 Reading, speaking and writing Listening 	 Comparing and sequencing Paying attention to visual details 	Art: Towns and art

Vocabulary	Grammar	Story and value Phonics	Skills	Thinking skills	English for school
Food	Would you like a (tomato) / some (bread)? Are there any (pears)? Yes, there are. Is there any (bread)? No, there isn't any.	<i>Bad apples</i> Cheating doesn't pay The letter sounds <i>w</i> and <i>wh</i>	 Reading, speaking and writing Listening 	 Matching visual and written information Applying world knowledge and interpreting 	Sc ien c e: Bacteria and food

🐻 My bo	edroom (pages 58–69)				
Vocabulary	Grammar	Story and value Phonics	Skills	Thinking skills	English for school
Furniture	I like this/that (book). I like these/those (book)s. Whose (sock)s are these? They're (Fred)'s. Whose (hat) is this? It's (May)'s.	<i>Tidy up!</i> Tidiness The letter sound oo	 Reading Listening, speaking and writing 	 Reflecting and analysing Analysing 	Science: Recycling
Song: Lit	ttle Timothy McKane		Creativity	Nevi:	sion

6 Peop	C (pages 70–81)				
Vocabulary	Grammar	Story and value Phonics	Skills	Thinking skills	English for school
The face	Are you (angry)? No, I'm (tired). / Yes, I'm (angry). Our/Their birthdays are in (May).	Thunder's birthday Being a good loser The letter sounds a–e, ai and ay	 Reading and writing Listening and speaking 	 Interpreting and giving reasons Sequencing and remembering 	Science: The life of a butterfly
🕨 Sona: W	ho's that man over there?		Creativity	V Revis	ion

Vocabulary	Grammar	Story and value Phonics	Skills	Thinking skills	English for school
Transport	I'd like to go to (Africa) by (plane). What are you doing? I'm (fly)ing (a plane).	The bus trip Being generous The letter sounds u–e, ew, ue and oe	 Speaking Listening, reading and writing 	 Matching Predicting and checking 	Maths: Measuring

Sports club (pages 94–105)					
Vocabulary	Grammar	Story and value Phonics	<mark>Skills</mark>	Thinking skills	English for school
Sport	(Flying a kite)'s difficult. What sport do you like doing? I like (swimming). So do I. / I don't.	The football club Including people The letter sounds o, oa and o-e	 Listening, speaking and writing Reading 	 Comparing and evaluating Evaluating and selecting 	Science: Breathing
Song: Playing tennis is great fun			V Creativity	V> Revis	sion


🗿 Holid	ay plans (pages 106–117)				
	Grammar	Story and value Phonics	Skills	Thinking skills	English for school
Holidays	Can I/we (go horse riding) (tomorrow morning)?	Dream holidays Helping people The letter sounds z and s	 Reading Listening and speaking 	 Matching text with visual information 	Literature: Fairy tales
Song: It'	s time for a holiday		> Creativity	V> Revi	sion

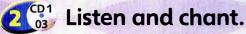
Festivals and cut-outs: pages 118–128 🛛 🌀 Stickers: Centre section

ck to school




1^{CD1} Listen and look. Then listen and say the words.





Touch the window, Touch the door, Touch the cupboard, Touch the floor. Touch the bookcase, Touch the wall, Touch the board, And that is all!





90

6(

2

It's good to see you all again. Welcome back! Enjoy your English class again. Welcome back! 111111

40

100

10

10, 20, 30, snap, 40, 50, 60, tap, 70, 80, 90, slap, It's good to see you all again.

11, 22, 33, snap, 44, 55, 66, tap, 77, 88, 99, slap, And now 100, clap, clap, clap!

It's good to see you all again ...

BINGO

66

30

44

99

55

20

80 100

Choose nine numbers from the song. Make a bingo card and play the game.

Think! Listen and number the pictures. Then read and draw lines.





Grammar

focus

Stand up.

Sit down.

- **a** Sit down.
- **b** Open your book.
- c Don't sit down.
- d Don't stand up.
- e Don't open your book.
- f Stand up.






3

Listen and say.

Don't stand up. Don't sit down.















Value: helping people



2

Read and tick (\checkmark) the boxes.

- 1 There are three burglars at the school.
- **2** The burglars are taking a computer.
- **3** The burglars have got two cars.
- **4** The burglars drop the computer.
- **5** The children stop the burglars.



D My day

1^{(P1}₁₃) Listen and look. Then listen and say the words.

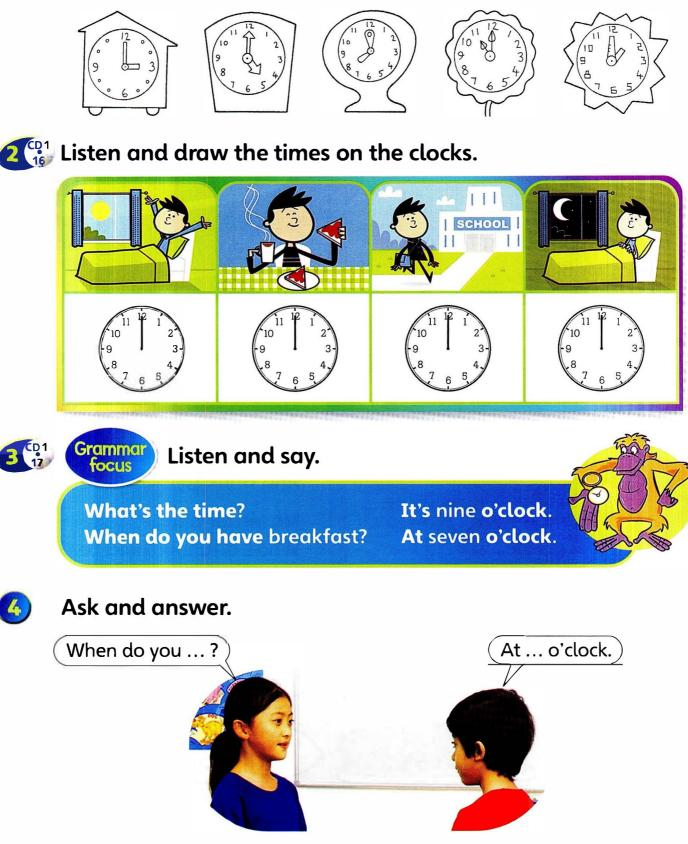


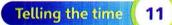
2 强 Listen and chant.

Get up early, Yawn, yawn, yawn. Have your breakfast, Crunch, crunch, crunch. Brush your teeth, Brush, brush, brush. Go to school, Run, run, run. Have some lunch, Munch, munch, munch. Go out and play, Hip, hip, hurray!











It's three o'clock in the afternoon!

l get dressed, And then I have a shower. And then I brush my teeth, For another hour.

Mr, Mr, Mr Blue, What a funny thing to do. Oh, Mr, Mr Blue, What can we do with you?



It's six o'clock in the morning!

l eat dinner, And watch TV. Then I have lunch, And drink some tea.

Mr, Mr, Mr Blue, What a funny thing to do. Oh, Mr, Mr Blue, What can we do with you? ...



12

Draw a picture of Mr Blue.







Read and number the pictures.



Gramma

IOCUS

Benny gets up at seven o'clock. He has breakfast at eight o'clock and then he goes to school. He plays in the park at four o'clock. He has dinner with his mum and dad at six o'clock and he goes to bed at nine o'clock.












Listen and say.

Claire gets up at eight o'clock. She goes to school at nine o'clock.



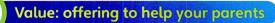
Think!) Look and say what the children do.




















Read and circle.

1)

skills

Janice is a pilot. She flies from Heathrow airport in London to all over Europe. At eleven o'clock in the morning she leaves her house. She arrives at the airport at twelve o'clock. Today, her flight is to Rome. It leaves London at three o'clock and it arrives in Italy at five o'clock. At seven o'clock, the plane leaves Rome and it arrives in London at ten o'clock. Janice gets home at eleven o'clock at night. What a long day for Janice!

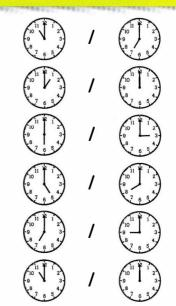
- 1 Janice leaves her house.
- 2 Janice arrives at the airport.
- 3 Her plane leaves London.
- 4 Her plane arrives in Rome.
- 5 Her plane leaves Rome.
- 6 Janice gets home.


Choose a day of the week, draw pictures and write about it.

On Saturday I get up at nine o'clock and have breakfast at ten o'clock.













1¹²³ Listen and draw lines.































TIME ZONES

irLanguage.com

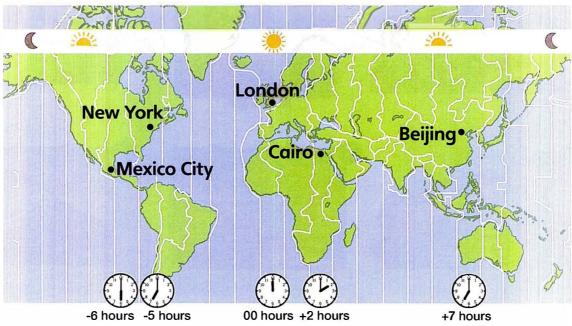
1²¹ Listen, read and look at the map.

Learn and think

18

Geography

In the world there are lots of different time zones. When it is twelve o'clock in London, in summer, it is seven o'clock in the evening in Beijing, but it is only six o'clock in the morning in Mexico City. What time is it in New York and Cairo?



) (Think!) Read and complete.

- 1 When it is one o'clock in the afternoon in London, it is o'clock in the morning in New York.
- 2 When it is eleven o'clock in the morning in London, it is o'clock in the afternoon in Cairo.
- **3** When it is two o'clock in the afternoon in London, it is o'clock in the evening in Beijing
- 4 When it is four o'clock in the afternoon in London, it is o'clock in the morning in Mexico City.



Pro

learn and think

Project) Make a clock.












Play games with your clock.



1 Listen and act out with your teacher. Then listen again and number the pictures.



Dofficil















2

Read and number the sentences from the story.

- Oh no! There's milk all over you.
- Clean your jumper.
- Run into the bathroom.
- Stop. Where's your schoolbag?
- Get dressed.
- Get your schoolbag.
- Have breakfast.
- Run to school.






My time to do things

 Draw a big table on a big piece of paper. **b** Write *morning*, *afternoon*, *evening* and the times on the left-hand side.






C On pieces of paper, write things you do and draw pictures. Stick your pieces of paper on the table at the times you do them.





Talk about when you do things.

I have lunch at one o'clock in the afternoon.



2^{CD1}₃₂ Listen and chant.

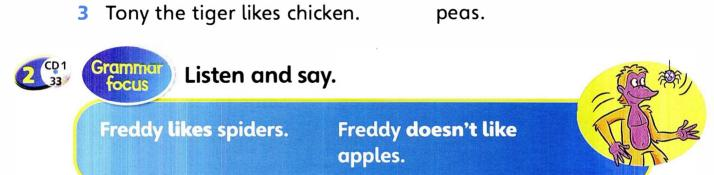
Come on, let's go to the zoo! Come on, let's go to the zoo! Hippo, zebra, monkey, bear, Parrot, tiger, all are there. Come on, let's go to the zoo! It's fun for me and you.





Look, read and write the names.



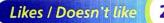




Draw an animal. Tell your friends about it.



This is Freddy the frog. He lives in a tree and he eats spiders. He doesn't like apples.

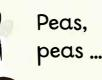




The zebra likes sausages, He doesn't like peas. Some carrots and sausages, For the zebra, please.

> Peas, peas, lovely peas. Someone come and eat them, My lovely peas.

> > The hippo likes bananas, She doesn't like peas. Some apples and bananas, For the hippo, please.



The parrot likes sandwiches, He doesn't like peas. Some pizza and sandwiches, & For the parrot, please.

Peas, peas ...



24

Ask and answer.

Singing for pleasure


What does the zebra like?

The zebra likes ...




Questions and answers with Does ... like


S) The Zoo Keeper




1 CD 1 38

















Match the Super Friends with the animals.



Mike flies by pies in the sky.

Read and tick (\checkmark) the boxes.

Come and see our animals. What's your favourite animal? Is it the lion? The elephant? The hippo? What about the crocodiles, or the snakes? We have 100 different kinds of animals. Our big bird house is famous. Come inside and see beautiful birds flying over your head. Is there something you want to know about an animal? Our zoo keepers can answer all your questions. When you're hungry, you can visit the café for lunch. We've got lots of delicious food and drink.

Eo Eo

- 1 There are crocodiles at the zoo.
- 2 You can talk to the zoo keepers.
- **3** There are two cafés at the zoo.
- 4 The zoo opens at six o'clock.

2^{Q1}₄₂ Listen and answer.

Skills

1

- 1 What's the parrot called?
- 2 Where's she from?
- 3 How old is she?
- 4 What's her favourite food?

Write about an animal. Can your friends guess what it is?

My favourite animal is very small. It likes cheese but it doesn't like cats. What is it?

3




Open 10:00 - 6:00



Listen to your teacher and stick.





Look and say. \frown The cheese is ... 2



1 Listen and read about animal family groups.

Every animal is part of a family group. The animals in each family group have features that make them different from other animal family groups. Here are some examples of features.

Animal famili













eggs

h

hair

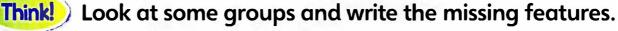
feathers

scales

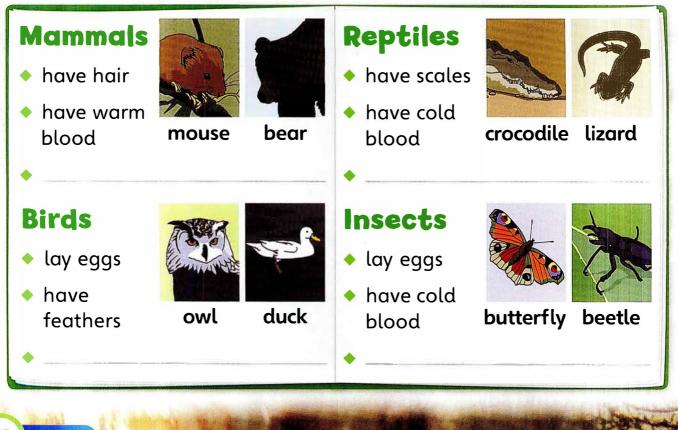
blood


2) 🤇

Learn and think



can often fly their babies drink milk have six legs lay eggs





1 Listen and imagine. Then draw your picture.



Create that

Show your picture to your friends.

This is my animal. It's half bear and half mouse. It climbs trees. It's small and brown. It likes cheese and honey. This is my animal. It's half lion and half crocodile. It's very beautiful. It's yellow and green. It likes parrots for breakfast and frogs for lunch.



Act out at the zoo

Look, read and plan.

1

Is there something you want to know about an animal? Our zoo keepers can answer all your questions.



- the hippo comes from Africa
- it lives in rivers
- it eats grass
- it's very dangerous

Useful language

Child

Where does the ... come from? Is it dangerous? What does it eat? Can it ... ? Thank you.

Zoo keeper

It comes from ... Yes, it is. / No, it isn't. It eats ... Yes, it can. / No, it can't. You're welcome.



Re We Bye مرجع زبان ايرانيان Listen and look. Then listen and say the words. 2) cinema (3) swimming pool 1 playground 4) park 5) hospital 6 bus stop 7) shop 9 café 8 street 10 train station

2 ^{CD2} **Listen and chant**.


Can you see the shop? Yes, we can. Can you see the bus stop? Yes, we can.

Shop, street, park and pool. Looking from up here, Is really cool. Can you see the school? Yes, we can. Can you see the pool? Yes, we can.

Shop, street, park and pool. Looking from up here, Is really cool.







1 Has Top Town got a cinema?

2 Has Top Town got a café?

Yes, it has. / No, it hasn't.

Yes, it has. / No, it hasn't.



Imagine a town and write five things it has got. Then ask and answer.



1^(D2) Listen and sing.

TO THE PARK Our town's got a lot of great things. It's got a playground, With a slide and some swings. Our town is a great place to be. It's got a lot of shops, For you and for me.

Our town! Come to our town. Our town! Come on, everyone. Our town! Come to our town. Our town! Come and have some fun ...

Our town is a great place to stay. It's got a park, Where we can play all day. Our town's got a nice swimming pool. Jump into the water, It's nice and cool.

POO

Our town! Come to our town ...

2 CD2 07

SWEET3

Think! Listen again and number the pictures.



Singing for pleasure







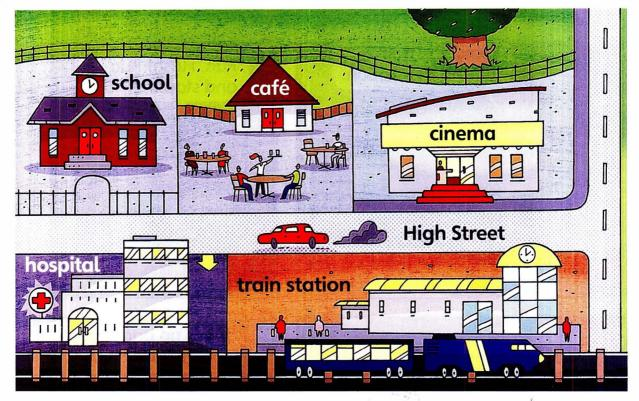
TOY

SHOP





1 Listen and write the words.



- The café is between the school and the 1
- The car is in front of the 2
- The hospital is next to the 3
- The tree is behind the 4




Now tell your partner about your map.



The tree on the track






















Point to pictures in the story and make sentences.



Troy's grandpa's got a great big green dragon.







My favourite place in town is the cinema. On Saturday mornings there is a Kids' Club. They show films for children. There are three different films. My mum and dad take me every week. Sometimes we have popcorn or sweets.

My favourite place in town is the café. My mum takes me and my brother there on Wednesdays. We go after school for our dinner. I have pizza and chips. My brother has chicken and rice. Then we have some cake. Delicious!

Read again and answer.

- How many films does the cinema show at Kids' Club? 1
- What does Martin eat at the cinema? 2
- 3 Who does Isabelle go to the café with?
- 4 What does Isabelle eat at the café?

Write about your favourite place.

My favourite place is London. I go there to see my grandmother. She lives by the river. We have lots of fun there.



40

3

2

SUL S

Now tell your friends. (My favourite place is ...



13^{3} Listen and tick (\checkmark) the box. Where are they?





book shop

café




school

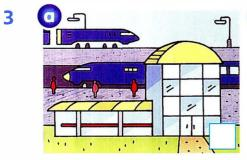





playground




farm




train station



hospital



cinema



farm



ZOO




bus stop







Listen and act out with your teacher. Then listen again and number the pictures.





Read and number the sentences from the story.

- Go to the café. Buy some orange juice.
- Where's your train? It's gone!
- Run to the platform.
- Buy a magazine and read it.
- Listen to your friend and act out.

- Buy a ticket.
- Drink your juice.
- Look at your watch. Oh no!
- Walk up the steps to the station.

Drink your juice.

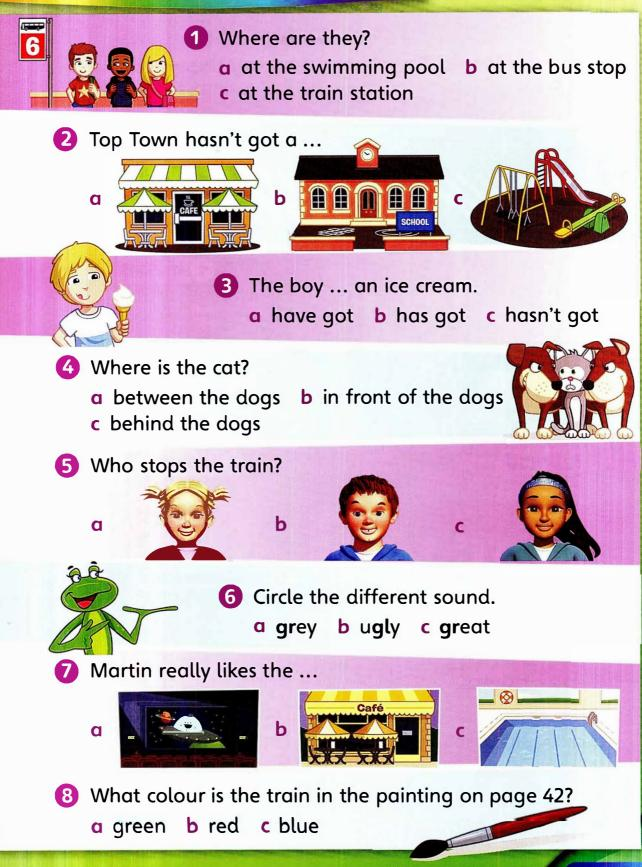
2


3

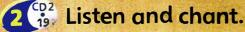
Dothall



Quiz time







Apples, apples, I am hungry, Lemons, mangos, Watermelons. I am hungry, Have some fruit! Apples, apples, I am thirsty, Lemons, mangos, Watermelons. I am thirsty, Have some juice!




Read and number the pictures.





1)

Tick (\checkmark) four things you would like to eat. Then ask and answer.






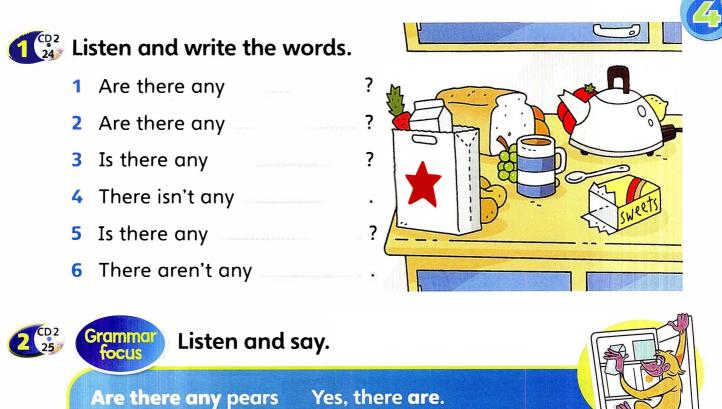
Would you like some fruit? Yeah, fruit is really great. Please eat lots of fruit, Put it on your plate! Would you like some fruit? ...

Give me a mango, please! Give me an apple, too. Give me some grapes, And please keep some for you.

Would you like some fruit? Yeah, fruit is really great. Please eat lots of fruit, Put it on your plate! Would you like some fruit? ...

2 2^{12}_{23} Listen again and tick (\checkmark) the fruit that you hear in the song.

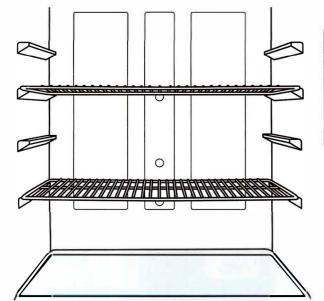





Are there any pears
in the fridge?Yes, there are.
No, there aren't any.Is there any bread
in the basket?Yes, there is.
No, there isn't any.




Choose where to stick your food. Then ask and answer.













Think! Look at the picture and circle the correct sentence.



- Look everybody! 1
- Two for everyone. 2


Well done! 3

Come to the market with 4 me.

Find who says ... < What can we do?

💶 Listen and say.





Where's the watermelon, Wally?





Think! What's needed for the cake? Read and tick (✓) the boxes.







Make some banana cake.

- 1 Put a cup of milk in a bowl.
- 2 Mix two bananas with the milk in the bowl.
- 3 Put a cup of sugar and two cups of flour into the bowl.
- 4 Then put four big spoons of butter and two eggs into the bowl. Start mixing. Then put the mixture in a cake tin.
- 5 Bake the cake in the oven for one hour. Enjoy it with your friends!







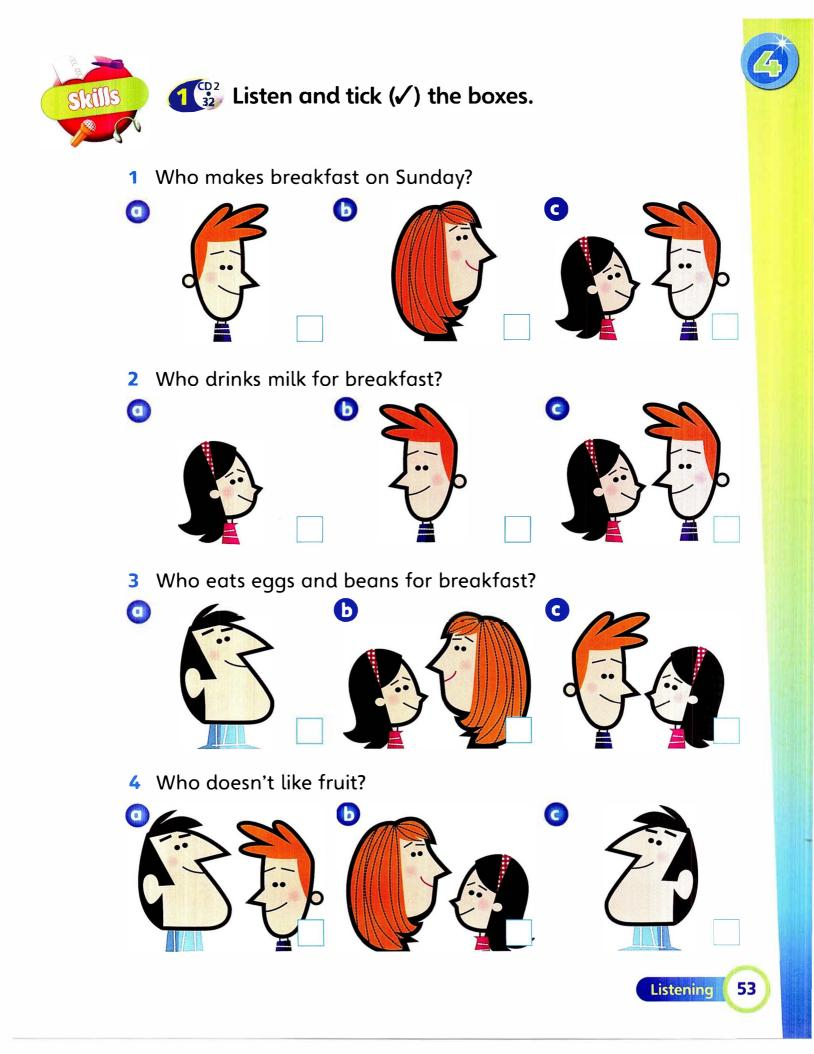


52

Act out the play.

- Boy: Let's make some fruit juice for the party.
- Girl: OK. Let's look in the fridge.
- Boy: Are there any apples?
- Girl: No, there aren't.
- Boy: Are there any pears?
- Girl: No, no pears.
- **Boy:** What about oranges? Are there any oranges?
- Girl: No, no oranges. No mangos, no pineapples.
- Boy: What! No fruit at all?
- Girl: Well, there are some grapes.
- **Boy:** Grapes. Great! How many grapes are there? **Girl:** Two.
- Boy: OK. Let's just take a bottle of cola.

Write your own play and act it out.



Bacteria and food

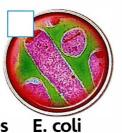


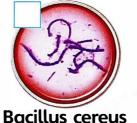
Learn and think

$1^{(1)}_{33}$ Listen, read and number the photos.

Bacteria are not animals, but they *are* living things. You can't see them because they are very, very small. There are lots of different bacteria. They have strange names! Here are some bacteria.









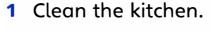
2 Listen, read and draw lines.

Some bacteria are very dangerous. These bacteria can live in food and make us ill. We don't want to eat these bacteria. We need to be careful with food.





3



- 2 Keep different foods in different places before cooking.
 - Cook meat so it's very hot.
- 4 Wash fruit and vegetables.
- 5 Wash and dry your hands before you cook.
- Keep food cold in the fridge. 6







Science 54

learn and think



ect 🔍 🌔





Take half a lemon, put it on the ground.



Now put it in a clear plastic bag with a piece of wet tissue.





Leave the bag in a warm, dark place.

After a few days, take the bag out. Look at your lemon. Never eat food with this on!

Science

55

1 Listen and imagine. Then draw your picture.





Write about your picture. Then listen to your friends and guess.




In my favourite fruit salad, there are some oranges and there are some bananas. There aren't any grapes and there aren't any mangos. Yummy!

Creativity 56

The food game





Revision 57

My bedroom

Listen and look. Then listen and say the words.





2 ^{CD2}₃₇ Listen and chant.

What a mess! What a mess! What a mess! Please tidy up your room.

There's a schoolbag on the floor, The jeans are on the armchair. The T-shirt's on the lamp, There's a plane under the bed.

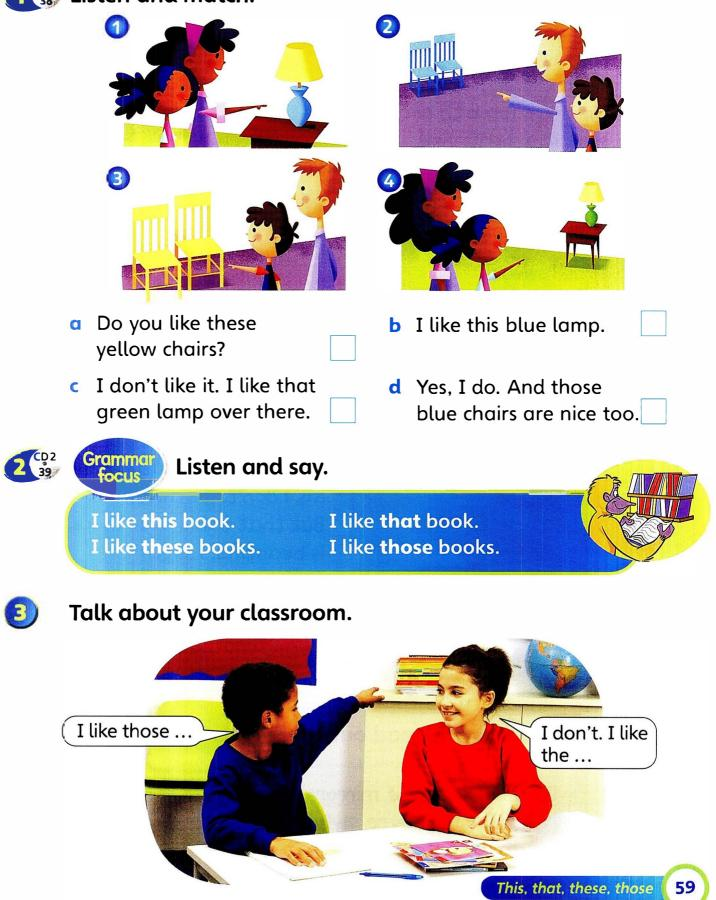
There are pencils on the mat, There's a ball on the table. There's a book on the wardrobe, And a sock on the clock.

Your cap's on the mirror, Your train's on the sofa. And where's the other sock? On the chair, over there!





Listen and match.






Little Timothy McKane Is a real pain. His mum is in a shop with him. Please stop it, stop it, Tim!

Do you like this sofa, Tim? No, I don't. It's awful, Mum, But that sofa over there, Is beautiful, I swear!





Do you like these armchairs, Tim? No, I don't. They're awful, Mum, But those armchairs over there, Are beautiful, beautiful, I swear!

Do you like this table, Tim? No, I don't. It's awful, Mum, But that table over there, Is beautiful, I swear!

Do you like this sofa, Tim? ...

Little Timothy McKane ...



Choose words and read out your verse.

Do you like these mirrors, Tim? No, I don't. They're awful, Mum, But those mirrors over there ...

60 Singing for pleasure



$\mathbf{1}_{42}^{\text{CD2}}$ Listen, read and tick (\checkmark) the boxes.









Imagine you are Whisper and Flash. Act out the phone call at the end of the story.

2





Read and write the correct words next to numbers 1–8.




table books chairs bed clock mirror bookcase wardrobe

My room

In my room there's a big, blue ⁽¹⁾ . There is a brown ⁽²⁾ and there is a ⁽³⁾ . On it there is my computer. There is a ⁽⁴⁾ on the wall. There are also two ⁽⁵⁾ in my room, but there isn't a ⁽⁶⁾ . There is also a red ⁽⁷⁾ . I think there are fifteen ⁽⁸⁾ in it.

64 Reading



Listen and answer.

Shill

2



1 Where does Claire go when she wants to think?

I. Claire goes ...

- 2 Where does she sit?
- 3 What does she do?
- 4 Where do you go when you want to think?
- 5 What do you do?

What do you do when you want to think? Tell your friend.



Think!) Listen, read and talk about the question.

We throw things away every day. This is called rubbish. A lot of rubbish goes into big holes in the ground called landfills. Landfills are bad for our world. This is why recycling is a good idea. What things do we throw away?

Learn and think

CD 2





When we recycle, we take rubbish and make it into new things.

- 1 We can make old newspapers and magazines into new paper.
- 2 We can make old bottles and jars into new glass.
- **3** We can make metal from fridges into new metal.
- 4 We can make old fruit and vegetables into earth for the garden.





Listen and act out with your teacher. Then listen again and number the pictures.





Dothell

Read and number the sentences from the story.

- Look in the wardrobe.
- Oh no!
- Where's your hat?
 - Look out of the window.
- The cat has got it.
 - It's cold outside.

Look under your bed.

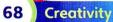
Nothing!



Listen to your friend and act out.











2 hair

4 glasses

6 cheeks



1 Listen and look. Then listen and say the words.

eyes

1



6

2 ^{CD3} Listen and chant.

Her hair is brown. It's brown, so brown. Her nose is small. It's small, so small. Her eyes are blue, They're blue, so blue. Do you know her name? I do. It's Sue.

His face is pink, It's pink, so pink. His eyes are green, They're green, so green. His hair is black, It's black, so black. Do you know his name? Oh, yes. It's Jack.

3) ears

5 nose

7 mouth


8 chin

9 face






Read and write the names.



- 1 Tom has got green eyes and brown hair. He is sad.
- 2 Jim has got blue eyes and black hair. He is excited.
- **3** Sue has got blue eyes and she is wearing glasses. She is scared.
- 4 Dan has got brown eyes and brown hair. He is tired.
- 5 Sally has got brown hair and green eyes. She is wearing glasses.She is angry.
- 6 Paula has got blue eyes and brown hair. She is happy.







Who's that man over there, The man with white hair? The man with the guitar, Who sings like a star ...


That man is my grandpa, The best one in the world. He knows so many songs, I love to sing with him ...

Who's that woman over there, The woman with grey hair? The woman with grey hair, In the rocking chair ...

That woman is my grandma, She's happy and she's great. And I'm her best friend, Although I'm only eight ...

Draw a picture of someone in your family and write about them.

That boy is my brother. He's friendly and he's fun ...




2





Listen and chant.



Grammai

focus

The months are easy to remember:

January, February, March, April, May and June, July, August, September, October, November, December. **Remember?** No? Then start again: January, February ...





C Listen, read and circle.

- Ben's birthday is in 1 June / May.
- 2 Lucy's birthday is in May / April.
- Tim and Sam's birthdays 3 are in May / July.





4

Listen and say.

Our birthdays are in May. Their birthdays are in November.

Find out when your friends' birthdays are. Then play the birthday game.


















6 That's perfect, Misty. Misty's great!

Value: being a good loser

74





2

Think! Look at the picture and circle the correct sentence.




- **1** That's not fair!
- 2 We're the winners!
- 3 Let's have a race.
- 4 Let's play.



Find who says ...

Let's pl**ay** Pin the t**ai**l on the donkey.





Jane and a snake make cakes on a rainy day.



Ь



Think! Read, think and write what's missing in each birthday invitation.



Dear Ben.

Come to my birthday party on Sunday. Please ask your sister to come, too. Can you also bring your football? I can't find mine. The birthday party is in our garden. See you on Sunday, Tim



Dear Oliver, Please come to my birthday party on Saturday. Can you bring your running shoes? We'll have a race. Mum says don't bring your dog. Sorry! The party starts at three o'clock. See you on Saturday, Tara

Dear Linda,

Please come to my birthday party. Can you please bring your Purple Pumpkins CDs and your High Five CD? Please ask your brother to come, too. Jamie wants to play football with him. The party is at my grandma's house - 16 Station Road. It starts at four o'clock. See you there! Emma


Write an invitation to your party.

Remember to write: where it is.

what day it is.

what time it is.

Reading and writing 76



cearn and think The life cycle of a but terfly



- The butterfly starts as a very small egg on a leaf. Butterfly eggs can be many shapes.
- 2 What comes from the egg? Not a butterfly, but a caterpillar! The caterpillar eats a lot of the leaves on the plants around it. It grows bigger and bigger.
- 3 When the caterpillar stops growing, it has a hard, brown skin called a chrysalis. The chrysalis hangs from a plant. Inside the chrysalis, the caterpillar is changing.
- 4 When the chrysalis opens, a butterfly comes out. After a few hours, the butterfly opens its wings and flies away.

chrysalis butterfly egg caterpillar




Read again and tick (\checkmark) the boxes.

- 1 All caterpillar eggs are round.
- **2** The butterfly comes out of the egg.
- **3** Chrysalises are soft.

78

Science

4 The butterfly comes out of the chrysalis.



Think!) Write numbers to order the butterfly life cycle.

- There is a small egg on a plant.
- Now it can use its wings to move.
- The first thing it eats is the plant.
- It doesn't move. It is hard, but inside it is changing.

2

ath

Science

79

Project) Make a mobile.

Learn and think

1

3

Page 127

1 Listen and imagine. Then draw your picture.



Create that!

Show your picture to your friends. Then ask and answer.

3 O'CLOCK 4 O'CLOCK 5 O'CLOCK

This is my birthday party. Here is a big birthday cake with seven candles on it. The children are eating ice cream and fruit salad.

```
These are my friends. There
are lots of presents and
there are balloons. My
brother is wearing a crown.
```




Act out a birthday party

Look, read and plan.

1

2

At birthday parties people eat their favourite foods and give presents. They have lots of fun playing games and listening to music.



PARTY PLAN

- Time: 01:00 Saturday afternoon.
- Place: My house.
- Food: sandwiches, cake, ice cream, juice.
- **Games:** tug of war, three-legged race.

Child 1 Happy Birthday!

Child 2 Thanks! Thank you for your present. Have some ...

Yes, good idea. / No, I don't like ...

Thanks, the ... is very good. Let's play ... !

Act out your play.

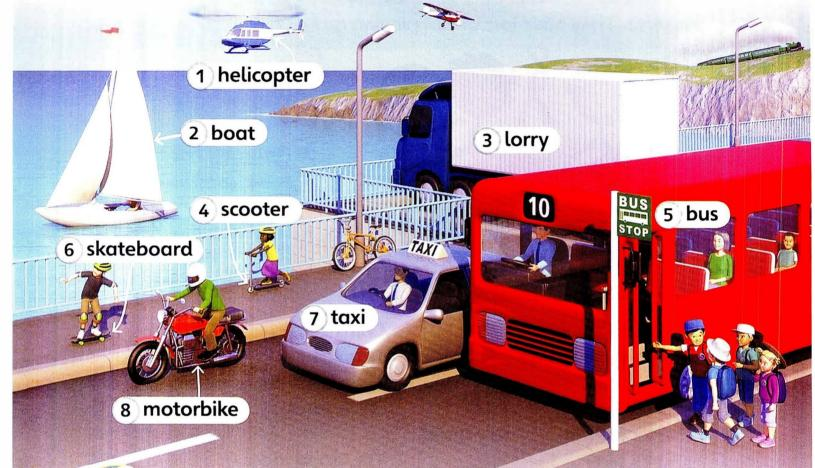
Happy Birthday!

Thanks! Have some cake.

Revision 81

off we go!

Listen and look. Then listen and say the words.



2^{(D3} Listen and chant.

Jump on a scooter. Jump on a bus. Jump on a motorbike, And come with us!

Jump on a plane. Jump on a boat. Jump on a skateboard, And off we go! Jump in a helicopter. Jump in a car. Jump on a bike, Are we going far?

Jump in a taxi. Jump on a train. Jump in a lorry, Let's go again!



I'd like to ...

83

1

3

Match the children with the pictures. Then write the words.





It's a big, wide world out there, And there's so much to see. I'd like to fly around the world, Why don't you come with me ...?

I'd like to go to Africa, I'd like to see a snake. I'd like to take it to my house, And feed it bread and cake. It's a big, wide ...

I'd like to go to Canada, I'd like to see a bear. I'd like to take it to my house, And give it boots to wear. It's a big, wide ...

I'd like to go to Italy, I'd like to eat ice cream. I'd like to take some to my house, It isn't just a dream. It's a big, wide ...

 Image: With the second and the seco













Look at the story and find the things. Write the numbers of the pictures.

a bike a helicopter a taxi	
a plane a boat a moto a bike a helicopter a taxi	orbike



2)




Luke's chewing Sue's new blue shoes!

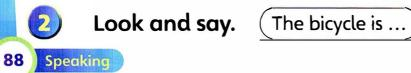






Listen to your teacher and stick.






1 Listen and number the pictures.






Read and tick (\checkmark) the things that the car has got.

This car is amazing because it's very long. Inside there are TVs and beds and a lot of sofas for all your friends. There is even a swimming pool!





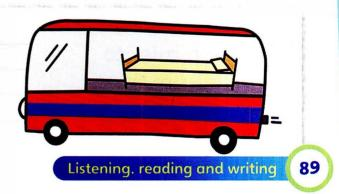
This car doesn't go on the roads very often. It is very difficult to drive. You need two drivers; one at the front and one at the back. They use this car in films or for special parties. Would you like to go for a drive in it?





Draw and write about an amazing car, bus, train or plane.

This is my bus. It's blue and red. It's very big. It's got a bed in it. I'd like to go to China in it with my dad.



Measuring



Learn and think

<u>∞</u>

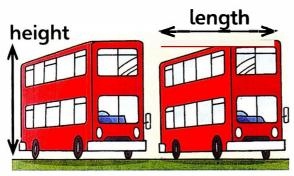
<u>n</u>

-00

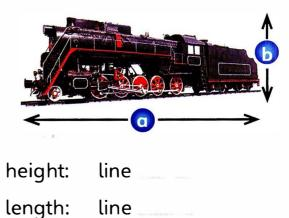
m

Look and read. Write *a* or *b*.

We measure things to find out how big they are.

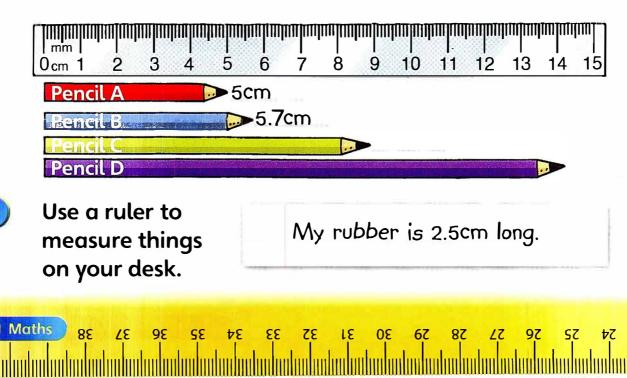


We can measure height and length.



Read, look and measure.

To measure small things we use centimetres (cm) and millimetres (mm). There are 10 millimetres in every centimetre. A ruler helps us to measure small things. Let's use it to measure the length of the pencils. Pencil A is 5cm long. Pencil B is 5cm and 7mm long. We write this as 5.7cm. Write the lengths for pencils C and D.



1

Learn and think

22

Read, look and measure.

28

29

30

31

32

33

34

35

36

37


38

39

40

27

To measure big things we use metres (m). There are 100 centimetres in one metre. A tape measure helps us to measure big things. Let's use it to measure the children's heights. Jane is 1m tall. Ollie is 1m and 25cm tall (1.25m). How tall are Nora and Jim?



Use a tape measure to measure the height of three friends.

Think!) Guess and measure.

- 1 Draw a table and write five things that you want to measure.
- 2 Guess the length/height and write it in your *Guess* column.
- 3 Measure and write your results.

Project

I want to measure	Guess	Measurement
	2m	The door is 2.10m high.
My desk (length)	1.2m	My desk is 1.23m long.

91

Maths

Listen and act out with your teacher. Then listen again and number the pictures.

Dothall

92 Creativity






Read and number the sentences from the story.


Look down! There's a big Open your umbrella. puddle in front of you. Jump out of the way. The rain stops. Close your It's starting to rain. umbrella. Too late! Splash! You're waiting for bus Look, here comes a bus. number 11. Listen to your friend 3 and act out. It's starting to rain.

The roads and rail tracks game



Sports elub

1 Listen and look. Then listen and say the words.



2^{CD3}₃₄ Listen and chant.

Football, basketball, Lots of sport to do. Tennis, badminton, Let's do it - me and you.

Table tennis and athletics, That's great fun - don't forget it. Let's join a club today. Let's join a club, hurray! Baseball and swimming, Lots of sport to do. Hockey, volleyball, Let's do it - me and you.

Table tennis and athletics, That's great fun - don't forget it. Let's join a club today. Let's join a club, hurray!

wirLanguage



8



Look and draw lines from the pictures to the sentences. Then listen and number the pictures.





WIN A PRIZE

Playing tennis is great fun. It's fun for everyone. So come on, everyone, Come and join the fun!

Flying kites is easy, Easy for you and me. So come and fly with me, Oh, come on, it's so easy! It's so easy!

Singing songs is great fun. It's fun for everyone. So come on, everyone, Come and join the fun!

Painting pictures is easy. Easy for you and me. So come and paint with me, Oh, come on, it's so easy! It's so easy! It's so easy! Come and join the fun.

2

Choose words and read out your new verse.

Playing music is great fun. It's fun for everyone ...



Like + ing



Listen and number the pictures.






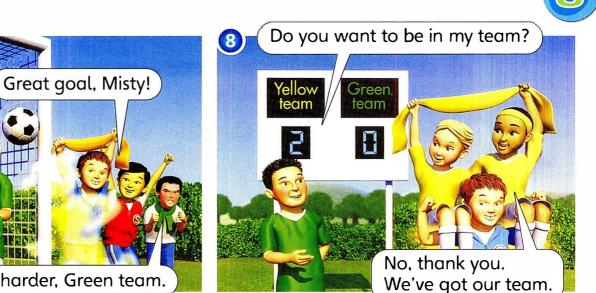












Come on. Try harder, Green team.

Read and tick (\checkmark) the boxes.

- The boys' football team is full. 1
- Flash wants to play tennis. 2
- Flash and Misty start a team. 3
- The boy thinks his team is going to win. 4
- Thunder scores a goal. 5




7

Find who says ... < Great goal, Misty!






A hippo and a goat with a hole in their boat.





 $\mathbf{1}^{\mathbf{CD}_{45}}_{45}$ Listen and tick (\checkmark) the boxes. Skills football volleyball swimming basketball athletics tennis (\mathbf{i}) \odot \odot (\mathbf{x}) \odot $\overline{\mathbf{C}}$ \odot \odot \odot \odot (\mathbf{i}) \odot Jenny Ian Ask and answer. 2 swimming ## !!! What's your favourite sport? It's ... football ## ||

Now write about your class and make a bar chart.




- In our class there are 22 children.
- 8 children's favourite sport is swimming.
- 7 children's favourite sport is football.
- 3 children's favourite sport is athletics.
- 2 children's favourite sport is table tennis.
- 2 children's favourite sport is tennis.

3



Look and read. Write yes or no.



Reading 101

- 1 The children are in the park.
- **2** There are 14 children.
- **3** The girls are playing hockey.
- **4** The girls are wearing yellow T-shirts.
- **5** The boys are playing baseball.
- 6 The boy's ball is orange.

Learn and think Breathing

Listen and read about sport and breathing.
Write the words.

When you do sport, you often breathe a lot. When you breathe, the air moves in and out of the lungs. Put your hands on your chest and see what happens when you breathe in and breathe out.



irLanguage.com

breathing in breathing out

Think! Find out how much breath there is in your lungs.



0





- 1 Write down how tall you are.
- 2 Take a balloon and take a deep breath.
- 3 Now blow all the air in your lungs into the balloon.
- 4 Ask a friend to tie a string around the mouth of the balloon.
- 5 Now measure around your balloon and write your result. Look at your friends' results. What do you notice?

102 Science

Project Find out more about breathing and sport.

•

When you do sport you breathe a lot because your lungs need more air.




Learn and think

2

- Count how many times you breathe in one minute.
 Write the number.
- 2 Run on the spot for one minute.
- 3 Now count how many times you breathe for one minute after running. Write the number.
- 4 Now time your friend.

Now make a bar code for your class.





1 Listen and imagine. Then draw your picture.





Write about your picture. Then listen to your friends and guess.

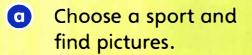


My trophy is yellow. It's very big and very beautiful. It's a trophy for tennis.





Sports graffiti poster



b Stick the pictures on a big, colourful piece of paper.

8






Revision

105

O you like the sport? Is it easy or difficult? Write on your poster.



Talk about sport.

2)

I like playing football ...



2^{CD3}₅₀ Listen and chant.


Give me a G! Go camping. Give me an H! Help in the garden. Give me a V! Visit my cousins. Give me a K! Keep a scrapbook.

106 Holidays

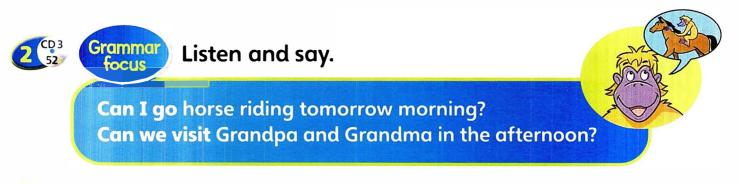
Give me an L! Learn how to swim. Give me a B! Build a tree house. Give me a G! Go hiking. Give me an H! Holiday! Holiday! Holiday!



1 Look, read and write the names. Then listen and check.



- 1 Can I visit Grandpa tomorrow afternoon?
- 2 Can I build a tree house tomorrow afternoon?
- 3 Can I go horse riding tomorrow morning?
- 4 Can we have pizza at *Ruby's* tomorrow evening?





3

What would you like to do in the holidays?



Can I ... ?



It's time for a holiday, A holiday, a holiday, It's time for a holiday, Hurray, hurray, hurray ...

Can I build a tree house, In my grandma's apple tree? I'm going to sleep and play there, Come on, please join me!

It's time for a holiday ...

Can I go camping, On a sandy beach, oh yeah? Can I go swimming? Why don't you join me there?

It's time for a holiday ...

Can I take riding lessons, With Michael, James and Lynn? They're my favourite cousins, Come on, please join in!

It's time for a holiday ...

 $2^{\binom{n}{55}}$ Listen again and tick (\checkmark) the things that you hear in the song.

BEACH

×

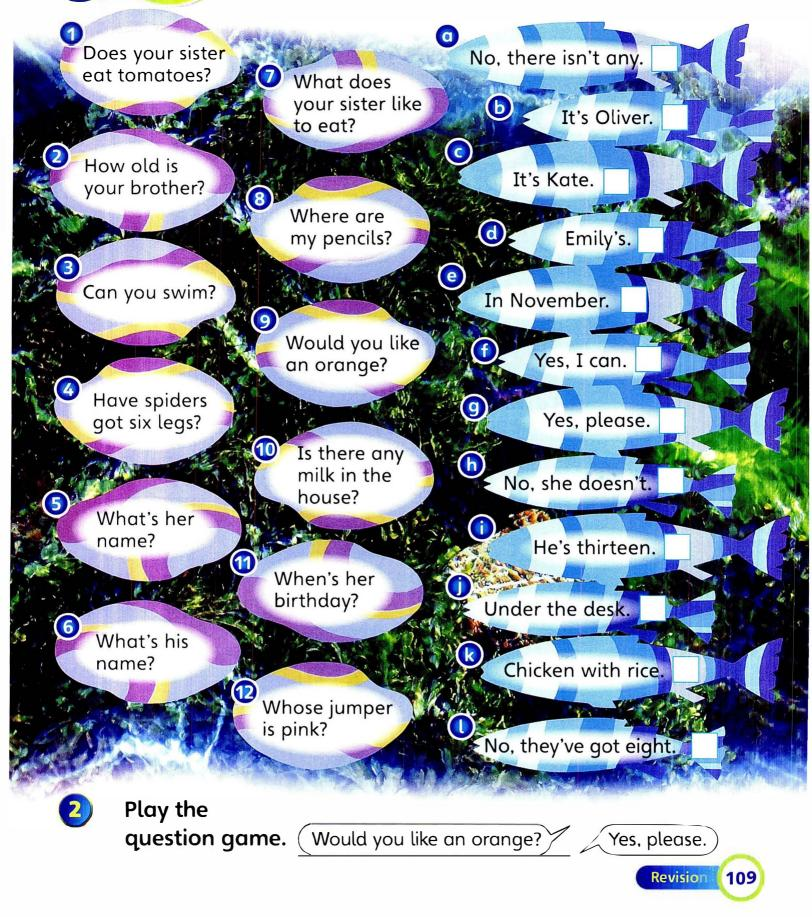






Think! Read and match. Then listen and check.


CD 3 56



Dream holidays

1 CD 3







Read and write who says ...

- I'd like to help my grandma ... 1
- I'd like to learn to swim. 2
- I'd like to build a tree house. 3
- 4 I'm behind you!

Find who says ... < I'd like to visit my cousins.




Phonics focus


111



C ^{Cp3} Jisten and say.



The Zoo Keeper gives the lizards bananas for dinner.












S

Look, think and answer the questions.

- **1** How many children are in the picture?
- 2 What is the boy in the black T-shirt doing?
- 3 What is the man wearing?
- 4 There is a boy next to the river. What colour is his cap?
- 5 What are the boys in red T-shirts doing?

There are ...

in the picture.



- **a** Which fairy tales do you know?
- **b** What are they called in your country?
- Why do you think people like fairy tales?



The Brothers Grimm

Think!) Read and match.

Fairy tales are often about good and bad characters. Here are the good characters from three fairy tales. Match them with the bad characters from the same fairy tales.



Listen and act out with your teacher. Then listen again and number the pictures.





3)


116 Creativity

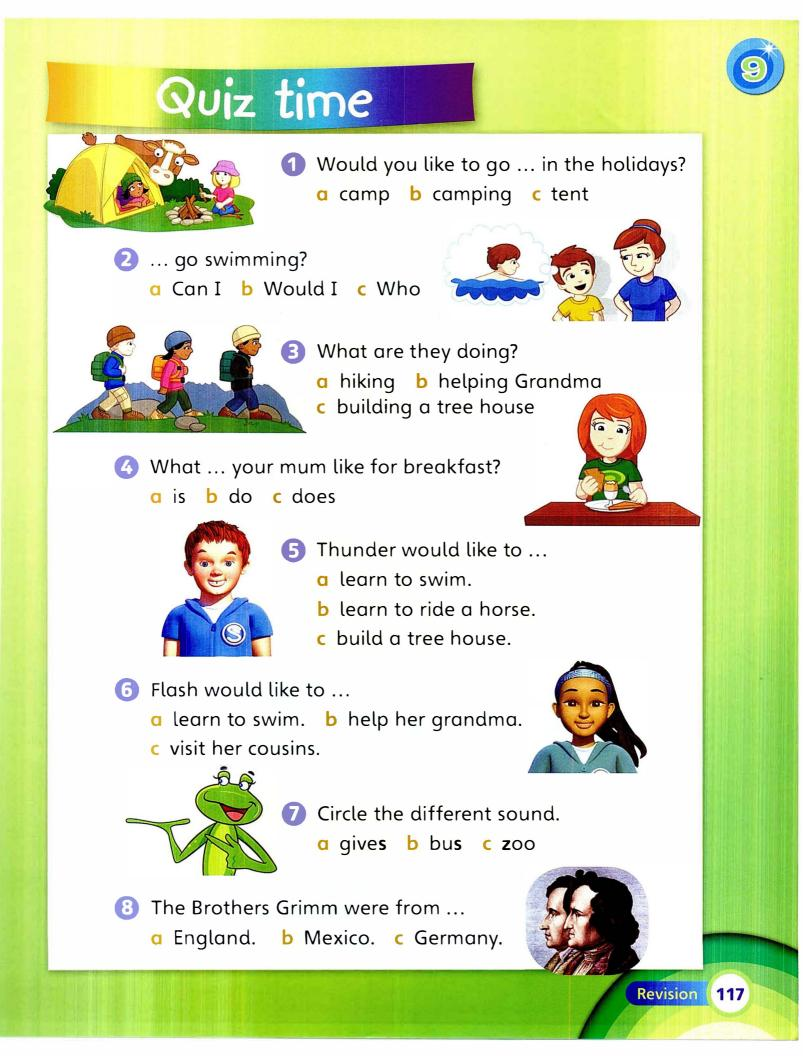
Dothall

Read and number the sentences from the story.

- The cow runs away.
- You wake up.
- Open the tent.
- Clap your hands and shout, 'Boo!'
- Listen to your friend and act out.

- You are sleeping in your tent.
- There's a cow outside.
- Stand up and say, 'I'm a Super Friend'.
- Listen.






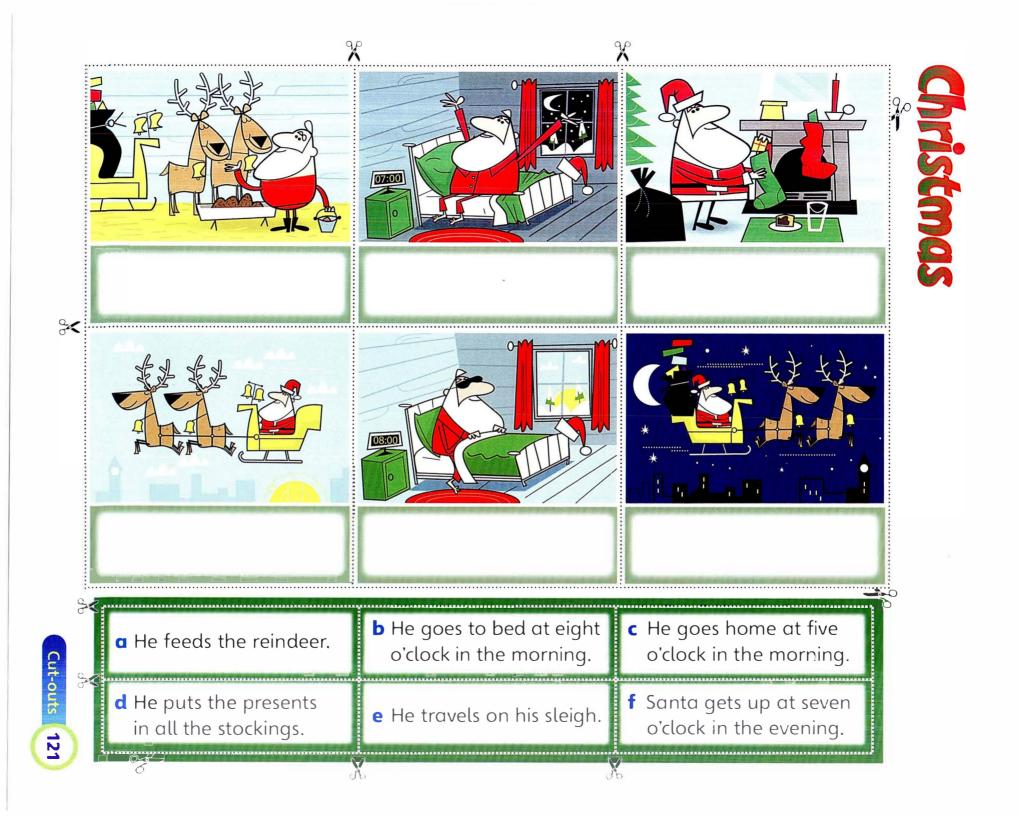
Festivals and cut-outs





Halloween






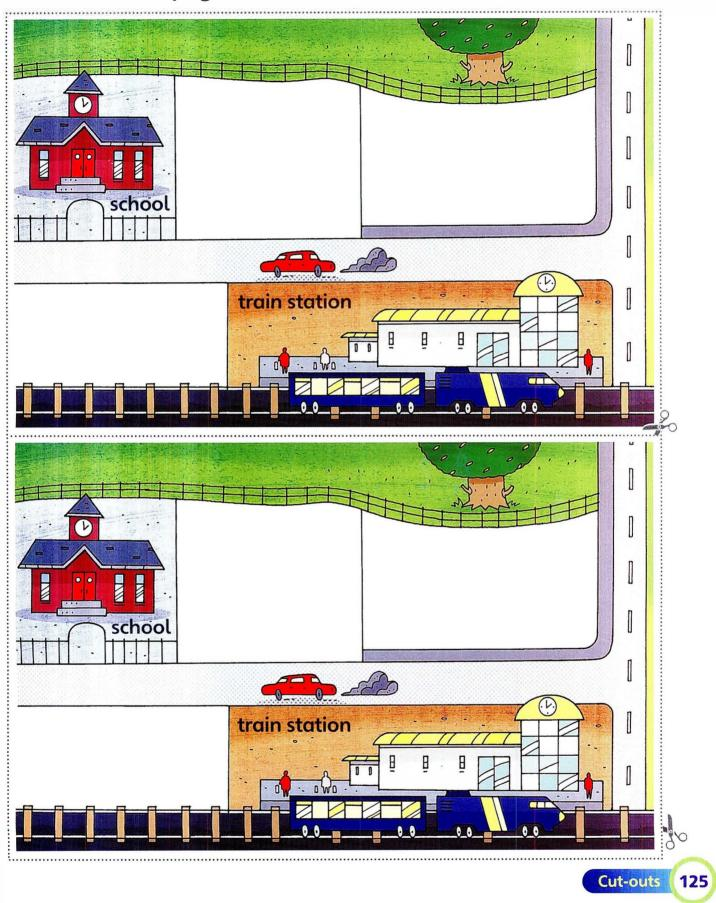







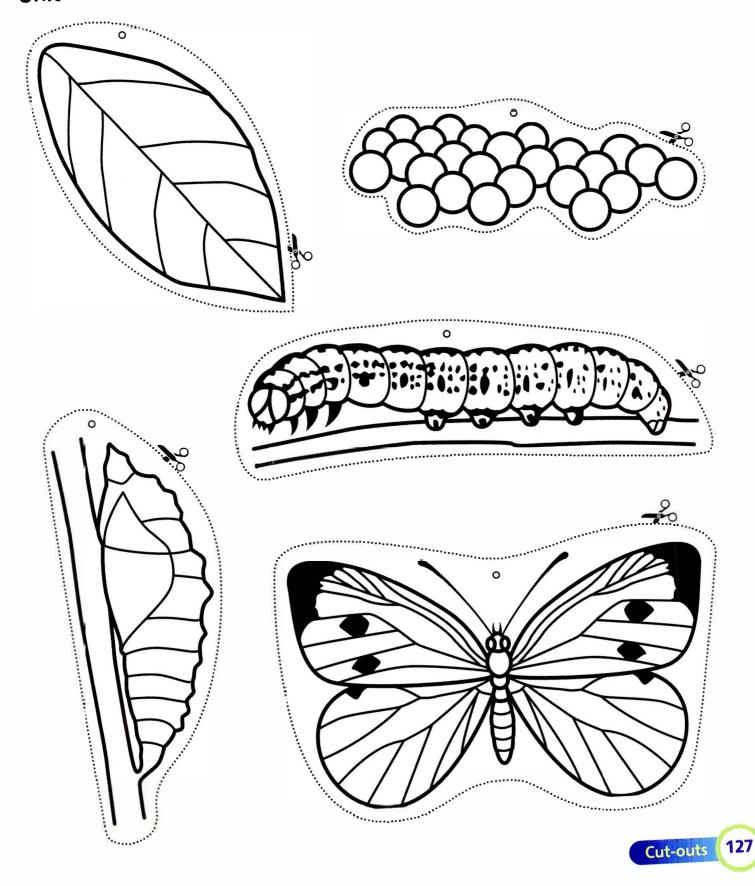


Unit 3 Cut-out (page 37)





Unit 6 Cut-out (page 79)









































UNIT 7 page 88

UNIT 2

UNIT 5 page 67

www.irLanguage.com

Student's Book 2

Are you ready to become one of the Super Minds?

eruin

This exciting seven-level course, from a highly experienced author team, enhances your students' thinking skills, improving their memory along with their English.

- Develop creativity with visualisation exercises and art and craft activities
- S Explore social values with lively stories
- Encourage cross-curricular thinking with fascinating 'English for school' sections

The fabulous Student's Book DVD-ROM features animated stories, interactive games and activities, lively songs with karaoke versions, and fun activities focusing on the key vocabulary and grammar of each unit.

FREE extra resources can be downloaded from www.cambridge.org/elt/superminds


Super Minds Level	CEF Level	Cambridge ESOL exams
Level 6	A2-B1	Towards Preliminary
Level 5	A2	Flyers/Key
Level 4	A1	Movers
Level 3		
Level 2		Starters
Level 1		
Starter		

Level 2


Student's Book with DVD-ROM Workbook Teacher's Book Teacher's Resource Book with Audio CD

Class Audio CDs Flashcards Classware and Interactive DVD-ROM

Other resources you can use:



ISBN 978 0 521 13714 0



ISBN 978 0 521 18810 4

Autorational Action of Control of



مرجع زبان ايرانيان



